Multipurpose Furniture Comparison EPIC vs. LOBO vs. TORO

Top Options









1.75" Hardwood

1.625" Stainless Steel



Rectangle

1" Phenolic

Rectangle

Frame Color Options



Smooth Silver

Black (optional)

Blue (optional)

Green (optional)

Orange (optional)

Purple (optional)

Red (optional)

Frame Construction



- 16-gauge heavy duty fully steel frame and legs with 10-gauge mounting plates
- Black adjustable stretcher bar runs along middle for table support
- Stretcher bar is screwed to top with #10 pan screw and bolted to the frame



3" Heavy-Duty Locking Caster w/ Brake (Standard)

LOBO & TORO Comparison Quick View Chart


			H-Brace			Customized
	Legs	Color Frames	Frame	Lead Times	Shipping Cost	Heights
LOBO Tables	Bolted to Frame	No	No	2-6 weeks	Lower	No
TORO Tables	Welded to Frame	Yes (fixed legs only)	Yes	6+ weeks	Higher	Yes

Top Options





1" Phenolic or Epoxy*



1.75" Hardwood

1.625" Stainless Steel

Rectangle



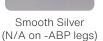
Trapezoid

Rectangle

*Epoxy not recommended on casters and voids warranty.

Frame Color Options







Black

Frame Construction





Legs are bolted onto mounting bracket. Welded plate and #10 screws secure leg to top



Gussets (Standard on Hardwood tops. Optional on all other rectangle and round top types)

- 14-gauge steel legs bolted to a 16-gauge steel frame
- · Black or smooth silver frame
- · Frame ships knocked down
- · Lead time: 2 6 weeks (some stock frames)
- · Works great in general classrooms (light to medium-duty use)



Leg Options



-ADJ 1.5" Square 1.5" Square Fixed Adjustable 28.25"





-ABP 2" Big Paw Adjustable



-ALR 2" Round Adjustable



1.375" Nylon Glides (Standard)



2.5" Grand Hank Glides (Optional)



3" Heavy-Duty Locking Caster w/ Brake (Optional)



2" Soft Tread Caster w/ Brake (Optional)



Multipurpose Furniture Comparison EPIC vs. LOBO vs. TORO


LOBO & TORO Comparison Quick View Chart

			H-Brace			Customized
	Legs	Color Frames	Frame	Lead Times	Shipping Cost	Heights
LOBO Tables	Bolted to Frame	No	No	2-6 weeks	Lower	No
TORO Tables	Welded to Frame	Yes (fixed legs only)	Yes	6+ weeks	Higher	Yes

Top Options







1.75" Hardwood

1.625" Stainless Steel





1" Phenolic or Epoxy*



Rectangle

*Epoxy not recommended on casters and voids warranty.

Frame Color Options







Blue (optional on fixed frames)



Green (optional on fixed frames)



Orange (optional on fixed frames)




Purple (optional on fixed frames)



Red (optional on fixed frames)

Frame Construction



Optional Gussets Shown Gussets only available on rectangle and round tops

- · Glides are standard
- · 14-gauge steel legs welded to a 16-gauge steel frame
- · Frame ships assembled
- · Lead Time: 6+ weeks (made to order)
- · Customization available: H-Brace, built-in shelves, custom heights
- · Ideal for heavy-duty lab/classroom applications



Leg Options



Adjustable 20.25" - 36.25" 20.25" - 36.25"



-FX 1.5" Square Fixed 28.75"

-FXR

2" Round

Fixed

28.75"



Adjustable legs adjust in 1" increments



1.375" Nylon Glides (Standard)



2.5" Grand Hank Glides (Optional)



3" Heavy-Duty Locking Caster w/ Brake (Optional)



2" Soft Tread Caster w/ Brake (Optional)